Installation and Setting Instructions



Electronic Programmable and Non-Programmable Fan Coil Thermostats 6000 series with independent fan common

Specification

Power supply: 24 volt powered models - 20-30 Vac, 50/60Hz 230 volt powered models - 210-250 Vac, 50/60Hz

Heating stage - Off-5-30°C Temperature range: Cooling stage - 16-37°C-Off

 $\pm 0.5^{\circ}C$ Temperature accuracy: Deadzone adjustment: 1, 2, 3 or 4°C Voltage rating of contacts: 20-250 Vac, 50/60Hz

Current rating of contacts: 10mA - 3A resistive, 1A inductive Switching action: Voltage free SPDT contacts, Type 1B

Time accuracy: ± 1 minute

Memory retention: 24V & 230V models: 15 days

Battery model: 1 minute for battery change IP30

IP rating:

Dimensions (mm): 130 x 100 x 38 (W x H x D)

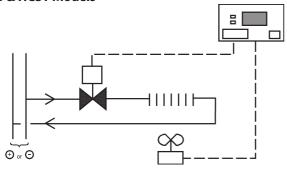
Control pollution situation: Degree 2 2.5 KV Rated impulse voltage: Ball pressure test: 75°C

Ordering Details

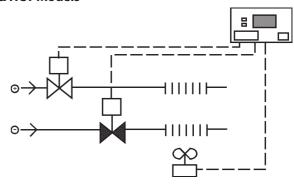
Features	24 volt		230 volt		
	Туре	Code	Туре	Code	
Heat or cool operation, selectable at time of installation					
3-speed fan output	HCS6101-3	087N722500			
Heat & cool systems (with auto changeover), for use in 4-pipe systems					
3-speed fan output			HCT6113-3	087N759326	

Applications

HCS & HCST Models

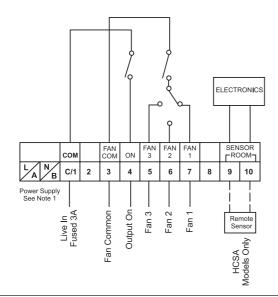


HC & HCT Models

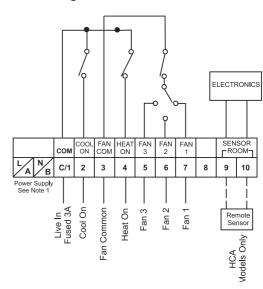


Wiring

HCS & HCST Models with 3 speed fan (Heat or Cool)

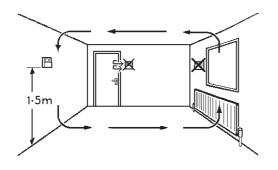


HC & HCT Models with 3 speed fan (4 pipe auto change-over)

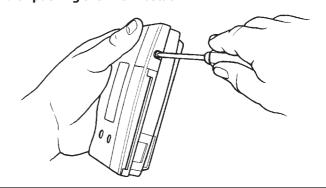


Installation

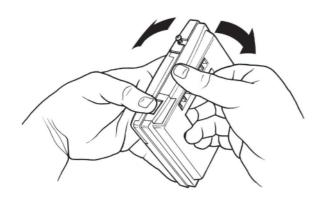
1. Thermostat Location

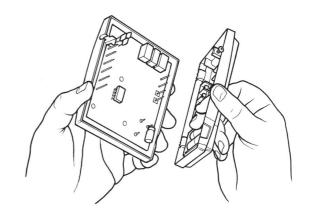


2. Unpacking the Thermostat

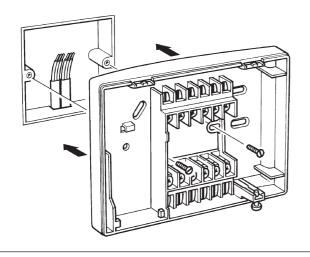


3. Separating the Wallplate

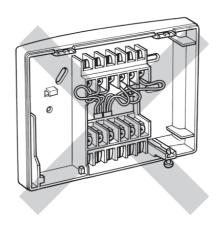




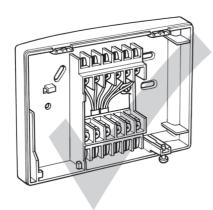
4. Fitting the Thermostat to the Wall



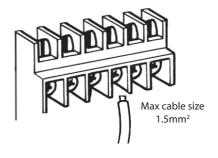
5. Wiring Access - Incorrect



6. Wiring Access - Correct



7. Cable Size



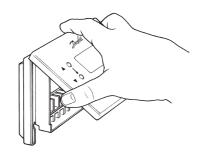
HCS Models

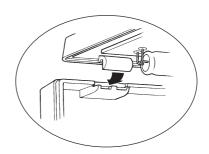
ON/OFF	CHRONO- PROPORTIONAL
COMPRESSOR DELAY ON	COMPRESSOR DELAY OFF
HEATING THERMOSTAT	COOLING THERMOSTAT
4 EVENTS EACH DAY *	2 EVENTS EACH DAY

HC Models

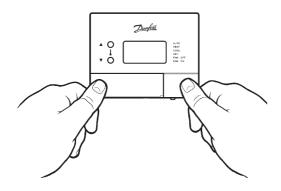
ON/OFF	CHRONO- PROPORTIONAL
COMPRESSOR DELAY ON	COMPRESSOR DELAY OFF
NOT USED	NOT USED
4 EVENTS EACH DAY*	2 EVENTS EACH DAY

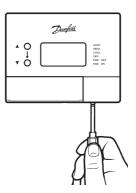
Fitting the Thermostat to the Wallplate





Ensure unit is firmly in place





 $[\]ensuremath{^*}$ not used on non-programmable models

^{*} not used on non-programmable models



Danfoss can accept no responsibilty for possible errors in catalogues, brochures and other printed material. Danfoss reserves the right to alter its products without notice. This also applies to products already on order provided that such alterations can be made without subsequent changes being necessary in specifications already agreed.

Danfoss Randall Limited

Ampthill Road, Bedford, MK42 9ER Tel: (01234) 364621 Fax: (01234 219705 Email: danfossrandall@danfoss.com Website: www.danfoss-randall.co.uk



4 Part No: 33071v03 10/07