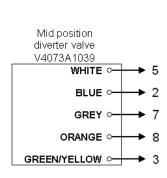
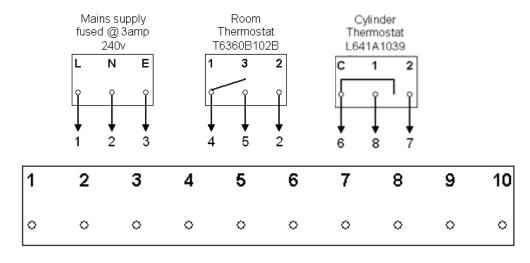
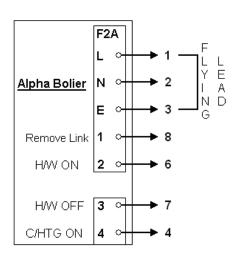
## \* A System with automatic by-pass valve is required \*

## Wiring diagram for use with an Alpha CD12S, CD20S & CD28S with a plug In Alpha 7-day digital 2 channel heating clock + Honeywell Y plan.







NOTE: To connect external control, remove link from terminals 1 and 2 and connect a 230/240v switched live to terminal 1

**NOTE:** If you would like the option of the 2 channel Easy Stat. Please place a link between 4 and 5 on the wiring center and omit the room thermostat

